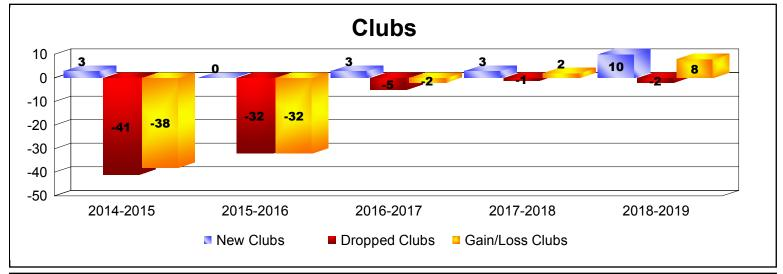
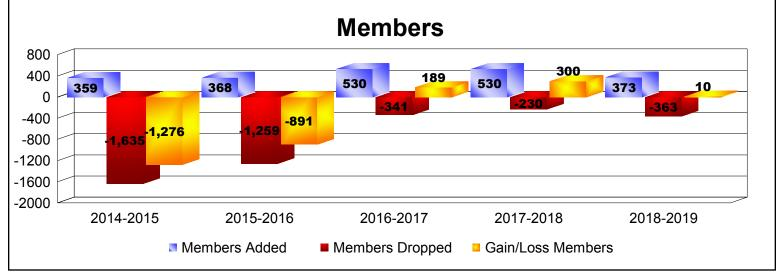
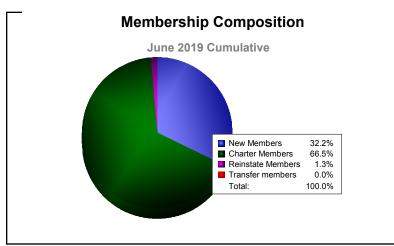
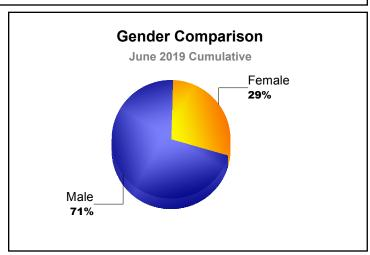
District 321A3 As of June 2019 Cumulative

Year	New Clubs	Dropped Clubs	Gain/ Loss Clubs	New Members	Charter Members	Reinstate Members	Transfer Members	Total Member Added	Total Members Dropped	Gain/ Loss Members
2014-2015	3	-41	-38	201	77	66	15	359	-1635	-1276
2015-2016	0	-32	-32	134	48	73	113	368	-1259	-891
2016-2017	3	-5	-2	298	136	72	24	530	-341	189
2017-2018	3	-1	2	402	101	23	4	530	-230	300
2018-2019	10	-2	8	120	248	5	0	373	-363	10
Average	4	-16	-12	231	122	48	31	432	-766	-334









MBR0065 Page 1 of 1 10/3/2019 3:08:50PM